



GLAZED VITRIFIED TILES

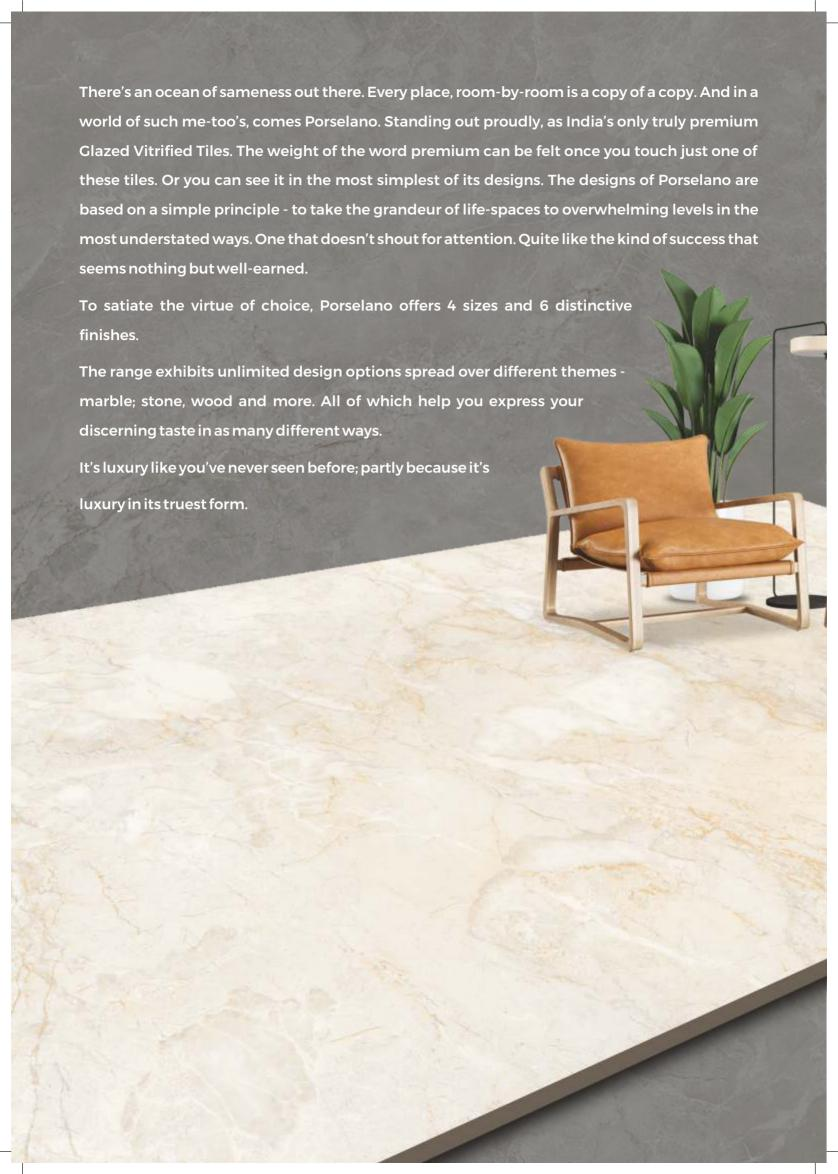


120 X 240 CM | 80 X 240 CM | 120 X 180 CM | 80 X 160 CM

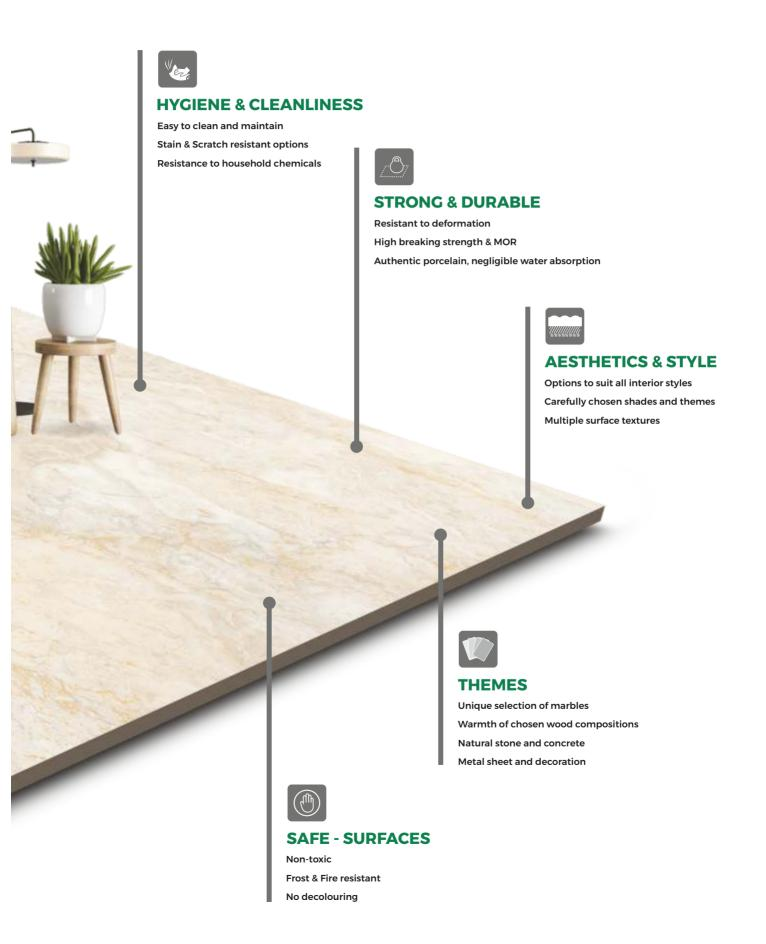














#### **6 Surface finish options in Porselano**

Surface finishes play an important role in creating an ambience to the space being designed through its touch and feel as well as the level of reflection from the tiled walls & floors.






Colors shown are as accurate as the limitations of the printing process will allow. Prospective customers are advised to inspect a sample of the tile before ordering. Every effort has been made to ensure the accuracy of the information given. However, the company reserves the right to change the specifications without prior notice. Sometimes, variations in shade or size may occur which is inherent to the ceramic industry. Before fixing the tiles, we urge you to read and follow the fixing instructions given on the carton box of the tiles. The company will not take any responsibility and will not accept any complaints of shade, size or planarity once the tiles have been fixed.

Although every effort is made to ascertain that all the information provided in this brochure is accurate before printing, errors may still happen. Please contact the local branch office for updated information before placing orders. The information contained in this catalog is given in good faith. The Company takes no liability on account of any loss or damage either consequential or otherwise as a result of the information provided therein.

Royale |



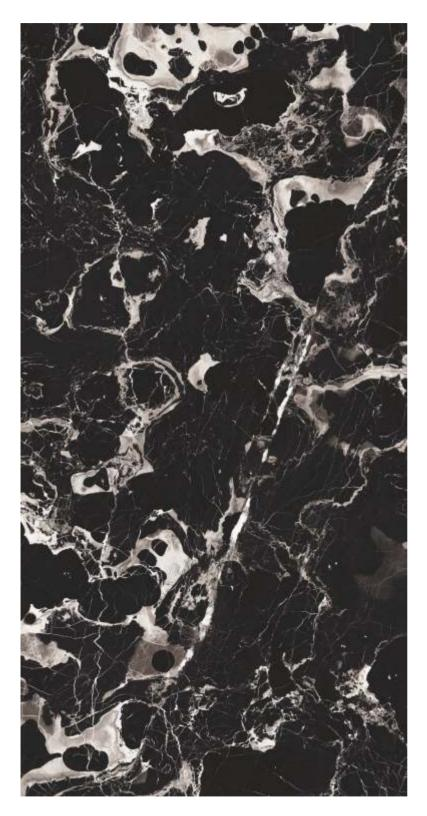




## Royale IIIGITGIOSSY







#### **GALAXY** BLACK



Random Phases





## HGHGLOSSY







#### OMURA GREEN



Random Phases











#### DIANA BEIGE



Random Phases









#### ECHO CREMA



**Random Phases** 









#### HAIL STATURIO



Random Phases









KENT ONYX



Random Phases









#### LASA SILVER



Random Phases









#### **RIVER** STATURIO



Random Phases









#### **VERSATILE** WHITE



Random Phases





## SATIN







#### ALBIN STATURIO



Random Phases







## SATIN



#### EMMI SILVER



Random Phases









#### FAIR STATURIO



Random Phases













#### PEACE WHITE



Random Phases

















#### ABSOLUTE BLACK







## POLSHED

#### ABSOLUTE GREY







#### ABSOLUTE WHITE









BILBAO STATUARIO







#### CELEBRITY GOLD



Random Phases







## Royale 120] [SIIID]



#### **GALLANT** GOLD



**Random Phases** 









### LAVISH GOLD





# Royale 120151110



### OSLO BLUE

**BLACK PRINT** 

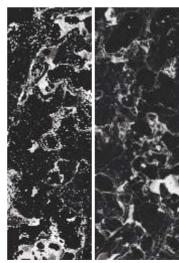








### QUANTUM BLACK



Random Phases





# Royale 120] [SIIID]



QUANTUM GOLD







#### SAVONA COPER

**BLACK PRINT** 





Royale


# POLISHED







### TRIUMPH BLACK



Random Phases







# FULL BODY







### AMATURE VERDE







# FULL BODY

일하는 그리는 교육에 보고 하게 그리면 하는 때문에 있다.
원이사상이 다른 12 기에 되지만 12 12 12 12 14 15 15 16 16 16 16 16 16 16 16 16 16 16 16 16

ANTATICO WHITE



360° View



### ETHICS QUARTZ







# FULL BODY



SAINTLY BLACK







#### SAINTLY WHITE





# **120151110**S&P



AMALFI BLACK









#### AMALFI BEIGE







# **120151110**S&P



AMALFI BROWN



360° View





### AMALFI GREY













[삼작원], 남고일다.[1] - 1일 마음 글로, 왕이 왕되다니 모양한다.
[12] 얼마나는 25 시간 그리는 사람들에 다른 것은 그를 하는 것이다.
[요즘 이 경임 없는 이 하는 경을 내용하다면서 그렇게 되었다.
[발생] 그리고 하는 사람들은 사람들이 되었다.
[[하는데 이번 10 도입요하다 하는 경기에서 전혀 되었다. [[편집 ]
[발생님 얼룩하는 맛이 다니다 요요 사람이 얼마나 나를 하다.
[강하다] [24] 그 [4] [4] [4] [4] [4] [4] [4] [4] [4] [4]
[1] : 사람이 많은 마니다 하는 사람들이 되었다면 하다 하는 것이다.
[ [ [ [ [ [ [ [ [ [ [ [ [ [ [ [ [ [ [
[ - 하이 마음 레모스 프로그램 그리고 있다
[[ 그리고 [생기 - 1] - 1] [ [ - 1]
[[[] : [[] : [] : [] : [] : [] : [] : [
[ - 10 10 10 10 10 10 10 10 10 10 10 10 10
[19] 보레이트 전쟁 시민이는 그렇게 없는 다양하다면 하고 있었다면 되다.
[200] [201] [201] [201] [201] [201] [201] [201] [201] [201]
[24] 마음이 가는 나는 이번 말을 하하는데 그렇게 되었다면 하는데
[2] 10 - [4] 10 - [2] 10 - [4] 11 - [4] 12 - [4]
[
[20] 10] 이 경기 (10] 보고 있습니다. 그는 이 경기 (10] (10] (10] (10] (10] (10] (10] (10]
[요리 아이트 [18] 그렇게 그래를 맞아 그는 그리고 있다면 뭐 하나 되었다.
[4일 마이크 [10] - 10 - 10 - 10 - 10 - 10 - 10 - 10 -
[일본 10일 시간
지근 사람이 열심하다 가는 지하는 그리고 하지 않는 그들까지 않아 다른 것을
[발생 집 - 1 시간 [1] 시간
요하는 이 아이는 아이들이 있는 사람들이 있는 항상하는 사람들이 되었다. 이번 나가 살
[1] [1] [1] [1] [1] [1] [1] [1] [1] [1]
어느 아이들이 얼마나 그는 사람이 하는데 살아내려면 되었다.
하다 하는 사람들 어떤 얼마를 하는 것 같아. 그 사람들이 되었다. 그 사람들이 없는 것이 없는 것이다.
[하다 이러시트] 그림 왕인의 지난 왕이는 그릇 없었다. 그 보니 그림
[ - 이 - 이 [ - 이 ] [ ] [ ] [
이 이 어떻게 되는 이 일반을 하면 되었다. 하는 그런 이번 사람들은 살이다.
[마음 : [사람이 그리 마음 마음 : [사람이 그렇게 되는데 되었다] [1982]
[25] [10] [10] [10] [10] [10] [10] [10] [10
[전 기계 등이 되는 경험 사람이 하나 이 사람들은 하는 것이 되었다.]
[점하다 가기 : 10 - 10 ] [ [ [ [ [ [ [ [ [ [ [ [ [ [ [ [ [ [
[편기 그는 것이 없었다면서 기업 사람들이 없다는 점점 되었다면 가다. 기계되었다.
[발발생님이 그는 그렇게 말느 그 모습이 사용됐습니다 바쁜데 그리고 있는데?
[1일 이용 시민들은 이용되는 생산에 만나는 [1일 글라고 말씀하는
[발하실 : 40일 : 10] 이 기교 : () - ( ) [발하실 : ( ) [발하실 : ( ) ] [ ] [ ] [ ] [ ] [ ] [ ] [ ] [ ] [ ]
[기기] 교리 아름다면 다른 아이는 그 아무리 이번 마음이 만든 아니다 하다니다.
[2] [1] [1] [1] [2] [2] [2] [2] [2] [2] [2] [2] [2] [2

#### ANTATICO WHITE

**MATT** 





Royale









# SATIN







#### BRIG STATURIO



Random Phases







# SATIN







### CLUSTER SILVER





Random Phases







# SATIN



#### ICONIC PEARL



Random Phases









### NIRVANA CREMA



Random Phases







# SATIN



### TANISHQ WHITE



Random Phases









### USTER BEIGE



Random Phases





# Royale BABYSAIN







### EMBRACE CREMA





Random Phases





# Royale BABYSAIN







### FAIRMOUNT CREMA





Random Phases





# Royale IIIGIEGIOSSY







### BRECCIA GOLD



Random Phases





# Royale IIIGIEGIOSSY







### CALLIE GREEN



Random Phases





## Royale ROYCK = R







### ARDESIA WHITE



Random Phases







# Royale IRIOXIXIA



#### CHEVY BEIGE



**Random Phases** 









### CHEVY GREY



Random Phases







## Royale IROXIA



#### **DURANTO** BEIGE



**Random Phases** 









### ONUS LAUREL



Random Phases







## Royale IROXIA



#### **OSCAR** IVORY




**Random Phases** 









#### SENEGAL CEMENTO



Random Phases





## Royale IRIOXIXIA







### STIR BIANCO





Random Phases











### BERCY VISION



Random Phases









### CADET ONYX



Random Phases









### CATCHY BEIGE



Random Phases









#### COLUMBIA WHITE












### DISNEY GOLD





Random Phases







## Royale 120] [5] [1] [1]



### **DISTINCT** CREMA





Random Phases









#### DYNO BEIGE



Random Phases







## POISHED



#### EMILY LIGHT



Random Phases









### EMRESS GRIS



Random Phases









#### FIONA ONYX



**Random Phases** 









### HELENA ROSSA



Random Phases







## POLISHED



### HORSEN WHITE




Random Phases









#### INDIO WHITE



Random Phase









#### ISOLA MARFIL



**Random Phases** 









### MARCO GREY



Random Phases









#### **MIRANO** GREY



**Random Phases** 









### ONENESS CREMA





Random Phases









### ORLEAN LT LEMON



Random Phases









#### PARADISE NATURAL



Random Phases















Random Phases









### SEDATE CREMA





Random Phases










### SEDATE SILVER





**Random Phases** 









### SPIRIT ONYX



Random Phases







## POLISHED



## VERTEX GREY PEARL





Random Phases





### 120x180 CM





#### ZARA GREY



Random Phases








## POLISHED FULL BODY



## 120x180 CM





ZION GREY





**POLISHED** 




## POLISHED FULL BODY



### 120x180 CM





#### ZION WHITE





**POLISHED** 







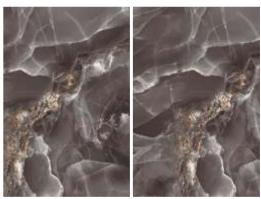
### 120x180 CM





#### CRATER ONYX





Random Phases







## MATIT



### 120x180 CM





### EQUINOX BROWN





Random Phases














## POLISHED







#### GREEK BEIGE





Random Phases



## POLISHED







#### GREEK GRIS



**Random Phases** 





#### HAZEL STATURIO





Random Phases



## POLSHED







#### IRIS BIANCO



Random Phases





#### IRIS GREY





Random Phases



## POLISHED







#### IRIS NATURA



Random Phases





#### NEURON BLUE







**Random Phases** 



## POLISHED







#### NIMBUS STATURIO



Random Phases





#### TIGRIS NATURA



Random Phases





Royale


## 







#### ANANT ONYX



Random Phases





# Royale

## HGHGLOSSY



#### BRECCIA GOLD



Random Phases









#### CIAZ BROWN





Random Phases





Royale

## 



#### CLOUD ONYX






Random Phases









#### CLOUD ONYX DECOR







Royale

## HIGHGLOSSY



#### CRADLE GREY





Random Phases










#### CRADLE GREY DECOR








## 



#### CYBER ONYX BLUE





Random Phases









#### DOMAIN CREMA





Random Phases





Royale

## HGHGLOSSY



#### DOMAIN CREMA DECOR





360° View





#### GALLANT BROWN









# Royale

## HGHGLOSSY



#### GALLANT SEA





Random Phases









#### INFERNO LAVA










# Royale IIIGIIGIOSSY







### VENTO BLUE



Random Phases





Royale

# ROCKER







### ADRINA STATURIO

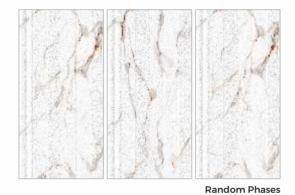








#### ADRINA STATURIO DÉCOR











# APPEALING GREY



Random Phases









#### CASPIAN CREMA



Random Phases









### CASPIAN CREMA DÉCOR



Random Phases









#### CASPIAN GREY



Random Phases









### CASPIAN GREY DÉCOR



Random Phases









#### CHIARA CREMA



Random Phases









### CHIARA GREY



Random Phases









#### COMFORT CREMA





Random Phases









### COMFORT CREMA DÉCOR











### DISTINCT GRIS





Random Phases









### DISTINCT GRIS DÉCOR











### DISTINCT PEARL





Random Phases









### META CREMA



Random Phases





# Royale

# ROCKER



### MONARCH PEARL





Random Phases









### PISA BEIGE





**Random Phases** 









### PISA GREY





Random Phases









### PISA SILVER





**Random Phases** 









### SEASON BROWN





Random Phases









### SEASON BROWN DÉCOR











#### SEASON CREMA





Random Phases









### SEASON CREMA DÉCOR







# Royale

# ROCKER



### SHINEY STATURIO





Random Phases









### SNOW MERIDIAN





Random Phases





Royale

# ROCKER







### SPRING STATURIO





Random Phases





# Royale POISIIID







### ALCHEMY SATVARIO



Random Phases








## POLISHED



#### ANILLO CREMA



Random Phases









### ASIAN CREMA MARFIL



Random Phases







## POLISHED



#### ASPEN GRIS













### ASPEN NATURA



Random Phases







# POLSHED



#### ASTRO CREMA



Random Phases









### BENTLEY TAN



Random Phases










### BOUTIQUE WHITE



Random Phases









### CALIFORNIA ONYX



Random Phases









### CHILL BLUSH



Random Phases









### CHILL GREEN



Random Phases









### CITRUS ASH





Random Phases









#### CITRUS CREMA





Random Phases









#### DAHINO SUPRIMO



Random Phases









#### HALONG CREMA



Random Phases





## Royale

### POLISHED



### INDUS BEIGE





Random Phases









### INDUS GREY





Random Phases









#### KEPLER BEIGE





Random Phases









#### KEPLER PEARL





Random Phases







## Royale POISIID



#### KIRK ONYX



**Random Phases** 









#### LAWRENCE CREMA



Random Phases









## MAGNA MARFIL ENDLESS






Random Phases










### MEJURI WHITE





Random Phases





# Royale POISIID



#### ODOUR PEARL













#### PAGODA BEIGE



Random Phases










### PEGASUS GREY





Random Phases









### POEM BEIGE





Random Phases





## Royale

### POLISHED



#### REAL SATUARIO



Random Phases









### SANCHO CREMA



Random Phases









#### SANCHO PEARL



Random Phases









### SERENIS ONYX



Random Phases





## Royale

### POLISHED



### SMOG WHITE





Random Phases







#### SUPER WHITE









### TIGRIS GREEN



Random Phases









### VEGA STATURIO



Random Phases





## Royale

### POLISHED



### VESTA GREEN





Random Phases









### VIBRANT NATURA



Random Phases





Royale

### POLISHED







### WELLNESS ONYX





Random Phases











### CARAVAN WHITE





Random Phases











### TENACITY BEIGE



Random Phases









## TENACITY BIANCO



Random Phases











## TENACITY BROWN




Random Phases









## TENACITY GREY



Random Phases













## SERENE ASH





Random Phases







## SATIN







## SERENE CREMA





Random Phases












## CEMENTO WHITE



Random Phases

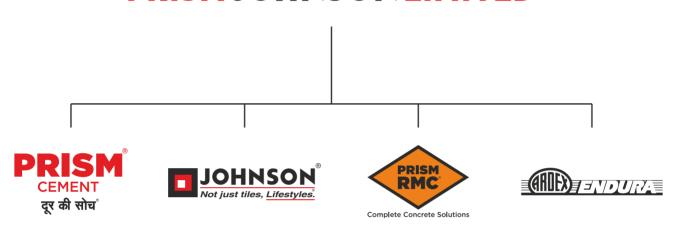




# A journey from tiles to lifestyles - measured in square feet

H&R Johnson (India) is a division of Prism Johnson Limited, one of India's foremost Integrated Building Materials conglomerates.

#### **PRISM JOHNSON LIMITED**



Established in 1958, Johnson is one of the oldest and trusted brands in the country. Built on the strong and unswerving foundations of quality and innovation, this trust has only grown in these decades gone by; and continues to grow. Starting with tiles, the brand soon diversified into offering lifestyle solutions in the realms of Engineered Marble & Quartz and Bath Solutions. There by becoming India's most Integrated Lifestyle Solutions brand. Every product that comes bearing the H&R Johnson insignia is a symbol of the same quality and innovation focused on adding value to the lives of our consumers.


#### Pioneering Innovations, A Way of Life

At H&R Johnson the term innovation is at the heart of everything we do. That's why it is backed by credible research. Every product attempts to fill in a void left by conventional offerings in the category, in an innovative manner. It's this value we place on cutting-edge innovation that makes us strive for more and eventually deliver more. A quality and a way of working that has redefine consumer lifestyles and expectations.

- Anti-skid & Water-repellent Tiles for Bathrooms
- Rectified Wall Tiles
- · Johnson Marbonite Vitrified Wall and Floor Tiles
- Joint Free Tiles

- Large Format Slabs
- Digitally Printed Wall & Floor Tiles
- · Germ Free Tiles & Sanitaryware
- Exterior & Industrial Flooring Solutions

### **India's Most Integrated Tile Manufacturing Company**





Being India's most trusted tiling brand requires that trust to be maintained in every stage of developing each and every product that bears the name of the brand. That's why at H&R Johnson, our Felspar Mines are Self-owned, the soluble salts and inks are manufactured in-house, and even the dies and punches are made in-house. All, so that every step in the process comes with the same quality and assurance, that you expect from us.



# Manufacturing Excellence

Johnson has the most modern manufacturing units across strategic locations in India. Our manufacturing facilities employ the best technology from world leaders in tile manufacturing equipment. All our plants are ISO compliant with both 9001 and 14001 certifications as well as OHSAS 18001 certification.



#### Certifications















Johnson is India's largest tile manufacturer. It's commitment to quality, service and innovation is backed by certification from the world's leading accreditation bodies.

ISO 9001: 2015

For implementing a Quality Management System for the Manufacture and Supply of Ceramic Tiles.

ISO 45001: 2018

For implementing an Occupational Health & Safely Management System for the Manufacturing of Ceramic Tiles.

ISO 14001: 2015

For implementing an Environmental Management system for the Manufacturing of Ceramic Tiles

Certificate of Merit for Energy Conservation, Bureau of Energy Efficiency, Ministry of Power A Recognition for the efficient use of energy and its conservation.

Plant has received Safety award by National Safety Council

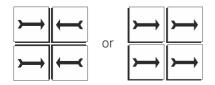
GreenPro is a product certification given by the Confederation of Indian Industry (CII) which signifies environmentally conscious life cycle of the production; certification for eco-friendly products that helps customers make an informed choice towards sustainable products.

#### Grina

Griha council is a joint initiative of Ministry of New and Renewable Energy, GOI and The Energy and Resources Institute of implement Griha. India's national rating system for sustainable habitats

#### **Porselano Tile Fixing Instruction**

- 1. Plaster the surface of the floor where the tiles will be laid with smooth finish and complete the plastering and curing at least two weeks prior to laying.
- 2. Before fixing Porselano tiles lay them out in the desired pattern and make sure that they give an acceptable blend of shade, colour and design. Please note that certain amount of shade and size variation is inherent in the manufacture of vitrified ceramic tiles. Certain products will have I ntentional shade or colour variation to get the natural and elegant look, which is an integral element of the design resembling naturally created veins or shaded effect.
- 3. The company bears no responsibility towards the tiles exposed to any outside process like transfers, printing, firing etc.
- 4. For fixing Porselano, we recommend using an appropriate product from the range of tile fixing adhesives from the ARDEX ENDURA (INDIA) PVT. LTD. Please follow the adhesive manufacturer's recommendations and instructions for best results.
- 5. For fixing Porselano tiles on the floor, using sand and cement, follow the instructions given below:
  - a) Use cement and sand mortar in the ratio of 1:4. Add some water to create a consistent paste.
  - b) Once the mixing has been completed do not add any further water and use the same within one hour.
  - c) Apply a 20-30 mm layer of bedding material over an area of 1 square meter at a time on the surface of the area. Apply a fine slurry to the back of the tile to ensure proper and full bedding. Press gently for even adherence at the back of the tile. **DO NOTUSE AN IRON HAMMER OR SOME HEAVY MATERIAL TO PRESS THE TILE.**
- 6. For fixing Porselano tiles on Wall / Dado, we recommend using an appropriate product from the range of tile fixing adhesives from the ARDEX ENDURA (INDIA) PVT. LTD. with proper troweling method for 100 per cent coverage behind the tiles and for peerless bonding. Please follow the adhesive manufacturer's recommendations and instructions for best results. We do not recommend the use of sand and cement for fixing on Dado.
- 7. Mark and lay out the tiles from the center of the area to be laid so that cut tiles, if any, will be on the outer edges towards the walls
- 8. The work size which we try to maintain for better technical performance is 60 cm x 60 cm on average. For large format tiles we do not recommend tiles to be laid without a gap. Plastic tile spacers can be used at each tile corner to maintain even grout lines between the tiles. It is advisable to maintain a gap of 2 mm to 6 mm between every tile to allow for possible expansion as per ISO tolerance norms.
- 9. Complete the laying process by pressing the cut Porselano tiles firmly into place along the walls/floors.
- 10. Allow 3-4 days for bed curing. After this period fill the joints with cementitious or epoxy grouts from ARDEX ENDURA (INDIA) PVT. LTD. Use of grout sealant is recommended for keeping the grout free of dust.
- 11. Fifteen minutes after finishing the grouting process, wipe off excess grout with a damp sponge and polish the tiles with a soft and dry cloth for a clean surface. The tiles can also be cleaned with a mild acid (However, Hydrofluoric acid and its derivatives should not be used). You can also use tile & stone cleaners from ARDEX ENDURA (INDIA) PVT. LTD.
- 12. Please note that the company does not accept any liability in case of problems arising out of non-adherence to these fixing instructions.
- 13. THE COMPANY WILL BEAR NO RESPONSIBILITY AFTER THE TILES ARE FIXED.
- 14. Kindly look for an arrow (→) on the back of the tile and follow the laying pattern as shown in Pic-1:-





## TECHNICAL SPECIFICATIONS

S. No	Property	International Standard ISO 13006 / EN 14411 Group Bla Requirement	Indian Standard IS 15622:2017 Group Bla Requirement	Johnson Porselano Value (Matt)	Johnson Porselano Value (Polished)	Test Method
	Dimensions & Surface Quality	whichever is less applicable. Rectified edge	Rectified edge			
1	Deviation in Length & Width	± 0.3% or ±1.0mm	± 0.1 %	± 0.1%	± 0.1%	ISO 10545-2 / IS 13630-1
2	Deviation in Thickness	± 5% or ± 0.5mm	± 5 %	± 4%	± 4%	ISO 10545-2 / IS 13630-1
3	Straightness of Sides	± 0.3% or ±0.8mm	± 0.1 %	± 0.1%	± 0.1%	ISO 10545-2 / IS 13630-1
4	Rectangularity	± 0.3% or ± 1.5mm	± 0.1 %	± 0.1%	± 0.1%	ISO 10545-2 / IS 13630-1
5	Surface Flatness	± 0.4% or ±1.8mm	± 0.5%	± 0.2%	± 0.2%	ISO 10545-2 / IS 13630-1
6	Surface Quality	Min 95% free from visible defects	Min 95% free from visible defects	>95% free from visible defects	>95% free from visible defects	ISO 10545-2 / IS 13630-1
	Physical Property					
7	Water Absorption	≤ 0.5% individual Max 0.6%.	Average ≤0.08%, Individual 0.1%, Max	≤ 0.05%	≤ 0.05%	ISO 10545-3/ IS 13630- 2
8	Modulus of Rupture	≥ 35 N/mm² Individual 32N/mm², Min	Average 35 N/mm² Individual 32N/mm², Min	≥38 N/mm²	≥ 38 N/mm²	ISO 10545-4/ IS 13630-6
9	Breaking Strength	700 N Min for thickness < 7.5 mm, 1300 Min for thickness ≥ 7.5 mm	700 N Min for thickness <7.5 mm, 1300 Min for thickness ≥7.5 mm	≥ 1500 N	≥ 1500 N	ISO 10545-4 / IS 13630-6
10	Moisture expansion	Report value	0.02 mm/m, Max	≤ 0.02 mm/m	≤ 0.02 mm/m	ISO 10545-10 / IS 13630-3
11	Scratch hardness of surface (Moh's scale)	-	5, Min	≥ 6 (Matt surface)	≥ 5 (Polished surface)	IS 13630 -13
12	Resistance to Surface Abrasion of Glazed Tiles for Floor Application	report abrasion class & Cycle passed	Class II , Min	PEI III-V	PEI II- III	ISO 10545-7 /IS 13630 -11
13	Coefficient of Linear Thermal Expansion	Report value	Max, 6 x 10 <sup>-6</sup> K <sup>-1</sup>	$\leq 6 \times 10^{-6} \text{ K}^{-1}$	≤ 6 x 10 <sup>-6</sup> K <sup>-1</sup>	ISO 10545-8/ IS 13630-4
14	Thermal Shock Resistance	Report result	10 cycles Min	No Damage	No damage	ISO 10545-9 / IS 13630 -5
15	Crazing Resistance of Glazed Tiles	Report result	4 cycles @7.5 bar Min	No Damage	No Damage	ISO 10545-11/ IS 13630-9
16	Impact Resistance	Report value	0.55, Min	≥ 0.55	≥ 0.55	ISO 10545-5 / IS 13630-14
17	Coefficient of Friction	-	Manufacturer to declare	≥ 0.4	≥ 0.3	ANSI A 326.3
18	Frost Resistance	Report result	Required if requested by purchaser	No damage	No Damage	ISO 10545-12 / IS 13630-10
19	Bulk Density (g/cc)	-	2.2, Min	≥ 2.2	≥ 2.2	ASTM C373-16 / IS 13630-2
20	Color Resistance to UV light	Report result	-	No change in color	No change in color	DIN 51094
21	<b>Chemical Property</b> (cleansers except to cleansing agents containing Hydrofloric acids and its compounds)					
а	Resistance to Staining - Glazed Tiles	Min Class 3	Class I, Min	Class 3 (ISO) / Class 1(BIS)	Class 3 (ISO) / Class 1(BIS)	ISO 10545-14 / IS 13630-8
b	Resistance to Household Chemicals and Swimming Pool water cleansers - Glazed tiles	GB	AA Min	GA/AA	GA/AA	ISO 10545-13 / IS 13630-8
С	Resistance to acids and alkalis (glazed Tiles)	Report resistance class	Report resistance class	GA	GA	ISO 10545-13 /IS 13630 -8
22	Lead & Cadmium Release- for Glazed Tiles, where required	Report value	-	Nil	Nil	ISO 10545-15

<sup>\*</sup> ISO / IS technical specifications for Johnson tiles are applicable only for premium / Ist Quality tile Please inspect all tiles prior to installation, company will not entertain any complaints once tiles are laid / fixed

#### PACKING DETAILS

Product	Nominal Size (cm)	No of Tiles / Box	Approx Area / Box (sq m)	Approx Weight/Box (kgs)	Approx Cartons / 20' Container	Approx Area Per Container (sq m)
Porselano 120x240	120x240	1	2.88	62.00	435	1253
Porselano 80x240	80x240	1	1.92	67.00	402	772
Porselano 120x180	120x180	2	4.32	90.00	300	1296
Porselano 80x160	80x160	2	2.56	51.00	529	1354

### YOU CAN ALSO REACH US AT



Region	Branch	Tel.:
	Kolkata	033-46021880
	Bhubaneshwar	0674 6539836/37/2430240
East	Siliguri	9836065812
	Guwahati	8135846661/7575900492
	Ranchi	7564902802
	Mumbai	022-40647500
	Thane	022-25867600 / 666
	Pune	020-41301164 / 31
West	Aurangabad	8669600748
	Ahmedabad	079-48480010
	Raipur	0771-4919129
	Indore	0731-4007441
	Jalandhar	0182-4505038 / 39
North	Chandigarh	0172-4697100
	Delhi	011-49526600

Region	Branch	Tel.:	
	Jaipur	0141-2368329	
	Lucknow	0522-2721699	
North	Varanasi	0542-2222620	
	Patna	7762084542	
	Bengalure	080-22234310/080-22234330	
	Hyderabad	040-29802270 / 71 / 72	
	Vijayawada	9666429666	
	Vishakhapatnam	0891-2796376	
	Tirupati	9121228960	
6 11	Kochi	0484-4871277	
South	Kozhikode	0422-4382698	
	Thiruvananthapuram	0471-2720141	
	Chennai	044-28544116 / 28541881	
	Coimbatore	0422-4382698	
	Madurai	0452-4355584 / 4355594	
	Trichy	9486718544	

### **EXPERIENCE CENTERS**

Location	Address	Tel.:
Kolkatta	HOUSE OF JOHNSON - 83 JBS Haldane Avenue, TOPSIA Trinity towers Kolkata - 700046	033-46021880
Guwahati	HOUSE OF JOHNSON - 63 JBS Haidane Avenue, TOPSIA Trinity towers Rolkata - 700046  HOUSE OF JOHNSON - 1st Floor, Above Royal Riders Honda, Near Rahul Kata, Pub Bragaon, Garchuk, Guwahati - 781035	7575900492
Guwanati	HOUSE OF JOHNSON - Ray Tower, 1st Floor, N4/237, Indradhanu market, IRC Village, Nayapalli, Bhubaneshwar,	7575900492
Bhubaneshwar	Orissa - 751015	0674 6539836/37/2430240
Patna	HOUSE OF JOHNSON - SK Builders and colonizer Pvt.Ltd.,1st Floor, SK Palace, Saguna more, Bihar - 801503.	9702651243
Chandigarh	HOUSE OF JOHNSON - SCO 214, sector14, Panchkula, Haryana - 134109	0172-4637724
Delhi	HOUSE OF JOHNSON - First & Mezzanine Floor, B-1/C-3, Mohan Industrial Estate, Mathura Road, New Delhi - 110094.	11-49526600
Lucknow	HOUSE OF JOHNSON - 1st Floor, Prithvi Ratan Height, Plot No CP-4, Vijayant khand - 3, Gomtinagar Yojna, Lucknow - 226028	0522-2721699
Varanasi	HOUSE OF JOHNSON - Ashakunj, 1st floor, D59/103 D4, Opp Siddharth Complex, Sigra Mehmoorganj Road, Varanasi - 221010	0542-2222620
Aurangabad	House Of Johnson Aurangabad - Gut No 16/44, NH-211, Near Balapur Phata, Near Ramkisan Lawns, Beed Bypass Road Aurangabad 431005	8669600748
Pune	HOUSE OF JOHNSON - Sable House, Poona Snuff Factory, Sr. No 11A, Plot 408/4/5, Satara Road, Gultekadi, Pune - 411037	7350009364
Thane	HOUSE OF JOHNSON - Shop No.5, Gr.Floor, Cosmos Jewels, Near Dmart, Anand Nagar, Ghodbunder Road, Thane West - 400615	8424003247
Mumbai - Andheri	HOUSE OF JOHNSON - 1st flr, Bonanza, Sahar Plaza, Nr Hotel Kohinoor continental, J B Nagar, Andheri Kurla Road, Andheri East, Mumbai - 400059	8108030975
Ahmedabad	HOUSE OF JOHNSON - F106-107, Shivalik Plaza, IIM Road, Panjrapole Cross Road, Ahmedabad, Gujarat - 380015	079-48480010
Indore	HOUSE OF JOHNSON - Shop No 5, 6, 7 and 8, Upper Ground Floor, Exotica, Shalimar Township, Village Niranjanpur, A. B. Road, Indore, Madhya Pradesh - 452001	0731-4007441
Raipur	HOUSE OF JOHNSON - 2nd Floor, MM Silver Plaza, Opp Udyog Bhawan, Ring Road - 1, Raipur, Chattisgarh - 492001	771-4919129
Coimbatore	HOUSE OF JOHNSON - Elysium Towers, Park Gate Rd, No. 21, ATT Colony, Gopalapuram, Coimbatore - 641018	0422-4382698
Chennai	HOUSE OF JOHNSON - 82, 84 & 86 Bascon Maeru, 1st floor, Kodambakkam High Road, Nungambakkam, Chennai - 600034	044-48611632
Kochi	HOUSE OF JOHNSON - Door no. 11/300 f, Next to VTJ Hyundai, NH 47 Kundanoor, Maradu, Kochi, Ernakulam - 682304	0484-4871277
Kozhikode	HOUSE OF JOHNSON - Tilal Tower, Near Nexa Showroom, Kudilthod, Malaparamba bypass, Kozikode, Kerala - 673017	0495-2357505
Thiruvananthapuram	HOUSE OF JOHNSON -1st Floor, Sreedhanya Apex, TC 22/3720 (4) Vellayambalam, Sasthamangalam PO, Thiruvananthapuram, Kerala - 695010	0471-2720141
Bengalure	HOUSE OF JOHNSON - No.39, Rajaram Mohan Roy Road , Opp. Kanteerava indoor Stadium, Bengalure - 560027	080-22234310/080-22234330
Bengalure	HOUSE OF JOHNSON - Dodda Banaswadi, Opp. New Baldwin Residential School, Bengalure-560043	080-41692976 / 41692060
Hyderabad	HOUSE OF JOHNSON - SP Jubilee Crown (3rd Floor) Plot - 1270, Road No.36, Jubilee Hills, Hyderabad - 500033	8897525143

For address and contact numbers of our Johnson Exclusive Showrooms and Authorized Retailers, please visit our website www.hrjindia.com



Toll Free No.: 1800-210-7484 WhatsApp No.: +91 84510 57484

**Email:** tiles.customercare@prismjohnson.in

**For Export Enquires, Email:** 

exports.customercare@prismjohnson.in

#### **PRISM JOHNSON LIMITED**

#### **H&R JOHNSON (INDIA) DIVISION Corporate Office:**

7th Floor, Windsor, C.S.T. Road, Kalina, Santacruz (East), Mumbai- 400 098, india. Tel: +91-22- 4064 7300

Website: www.hrjohnsonindia.com

Registered Office: 305, Laxmi Niwas Apartments, Ameerpet Hyderabad - 500016, Telangana, India.







**Download E-Catalogue** 













